
PRINCESS 64









PRINCESS 64







The sleek, sporty profile of the Princess 64 conceals a spacious four-cabin motor yacht.

The teak-laid flybridge creates a highly social entertaining space complete with a large dining area, generous seating, sunpad, wetbar and barbecue.


The submersible bathing platform is large enough to accommodate a 3.85m jet RIB to enable easy launch and recovery and making water sports a real pleasure.







Dining Area • Galley • Helm









Her interior is light and welcoming. The dining area is located forward of the saloon, adjacent to the galley which can be separated from the saloon by an electrically controlled glass screen.

Unique in her class, the 64 features four spacious cabins, three of which are en-suite.

Owner's Stateroom • Starboard Guest Cabin • Forward Guest Cabin • Owner's Stateroom Bathroom

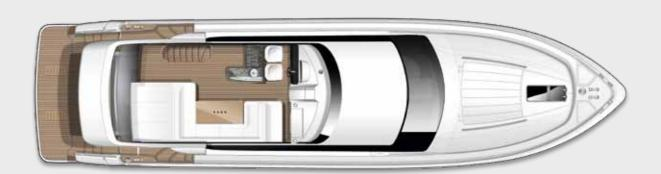












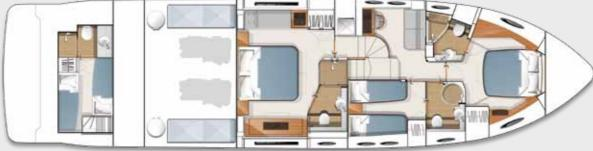
Flybridge Layout



Upper Accommodation Layout



Lower Accommodation Layout



Lower Accommodation (Optional Study Layout)

PRINCIPAL DIMENSIONS

Length overall (incl. pulpit)	64ft 10in (19.70m)	
Length overall (excl. pulpit)	64ft Oin (19.45m)	
Beam	16ft 4in (5.03m)	
Draft	4ft 9in (1.45m)	
Displacement approx. (Twin Volvo D13-900)	34,000kg* (74,957lbs)	
Fuel capacity	750 gal/901 US gal/3409L	
Water capacity (incl. calorifier)	200 gal/ 240 US gal/909L	

STANDARD EQUIPMENT	
Power-assisted electro-hydraulic steering system	
Dual station bow thruster (170kgf/375lbf)	
24v DC/240v AC electrical system	
240v shore power with 100-amp float battery charger	
220v/240v diesel generator (11kW)	
Dual station remote control electric anchor winch	
Deck/anchor wash	
Colour radar/chart plotter/GPS	

Electric stern rope mooring winches

Liceane stern rope mooning rimenes
Dual station electric trim tabs with indicators
Dual station autopilot
Dual station VHF with DSC R/T with intercom
Dual station speed and distance log
Dual station echo sounder with alarm
Dual station remote control searchlight
Combination microwave/conventional oven/grill
Full height refrigerator with deep freeze
Dishwasher

Cocktail cabinet with refrigerator

Flybridge wetbar including sink, drawer fridge and electric barbecue Flybridge refrigerated coolbox

Laundry centre

lcemaker

Electric quietflush toilets with holding tank

Saloon LED TV/DVD with surround-sound system

LED TV/DVD/radio in owner's stateroom

Teak-laid transom platform/cockpit deck/flybridge stairway/ flybridge/stairs to side decks

Flybridge sunbed and cushions

Helmsman's door to side deck

Stainless-steel framed triple saloon doors

Transom platform with electro-hydraulic raise lower mechanism and tender storage facilities (up to 3.85m tender and 400kg/882lbs)

Transom gate on port side of cockpit

Hot and cold transom shower

Cockpit night cover

ENGINES – DIESEL

Twin Volvo D13-900 (2 x 900mhp) Speed range: 28–30 knots †

Twin Caterpillar C18 A (2 x 1015mhp) Speed range: 31–33 knots †

Twin Caterpillar C18 A (2 x 1150mhp) Speed range: 33–35 knots \dagger

DECK FITTINGS

- Teak-laid transom platform, cockpit deck, flybridge, flybridge stairway and stairs to side deck
- Reversible electric anchor winch with foredeck, main
- helm and flybridge controls

 Stemhead roller with automatic nchor launch and retrieve
- Self-stowing 40kg/88lbs Delta anchor with 40m of chain
- lacktriangle Twin electric-powered sternline mooring winches
- Bow rope stowage locker
- Bow and stern fairleads
- Freshwater deck/anchor wash ■ Coachroof sunbed recess
- Stainless-steel bow, stern
- and spring cleats (2 pairs)
- Stainless-steel pulpit and guard rails
- Forward coachroof handrails
- Flybridge handrailsHeavy duty white PVC rubbing band with stainless-steel inser
- Full set of IMCO navigation lights ■ Riding light
- Dual station remote
- control searchlight
- Twin electric horns ■ Fuel and water filler
- Dinghy chock system

AFT COCKPIT

- Self-draining
- U-shaped seating and folding leaf teak table
- Cockpit lighting
- Cockpit cover
- Stainless-steel handrails
- Teak-laid hatch on gas strut to lazarette stowage ■ Transom gate to port and steps to
- starboard leading to bathing platform
- Teak-laid transom bathing platform with electro-hydraulic raise/lower mechanism (400kg/882lbs), foldaway swimming ladder, hot and cold shower, storage locker and deck light
- Locker housing 220/240v shore support inlets and shoreline stowage
- Liferaft stowage locker ■ Rope storage locker
- Deck hatch to engine room
- Starboard hatch to optional crew/occasional cabin

FLYBRIDGE

- Dual station instruments and controls (see Lower Helm Position)
- Coolbox at helm positionDouble helm seat
- L-shaped wetbar with barbecue, sink drawer fridge, waste bin and storage

 Large U-shaped seating
- area with teak table
- Raised sunbed aft with storage below
- Stereo radio/iPod, MP3 dock ■ Hatch to cockpit stairway
- Wind deflector screens
- Stainless-steel handrailsDeck-level lighting
- GRP radar arch
- Console and seat covers Twin matching whip aerials for VHF R/T and radio
- Refrigerated coolbox
- Bilge pump audible alarm

LOWER HELM POSITION

- Twin helm seats with fore and aft adjustment for helmsman
- Instrument console with engine
- instruments, fuel gauges

 Dual station instruments and controls
- at Flybridge and Lower Helm Position: ▶ rudder position indicator
- ▶ electronic engine controls ▶ power-assisted electro-
- hydraulic steering with
- adjustable steering wheel
 bow thruster control
- ▶ electric anchor winch remote control
- ▶ trim tab controls with indicators
- ► VHF with DSC R/T with intercom
- ▶ colour radar and GPS/chartplotter (lower helm only - flybridge has multiview instrument for GPS)
- ► speed and distance log ► echo sounder with alarm
- remote control searchlight
- ► high-speed magnetic compass ► horn button
- Chart table with light and chart stowage ■ Windscreen wipers with
- windscreen wash ■ Bilge pump controls
- 24v and 240v control panels
- PVC sunscreens
- Helmsman's door to starboard side deck
- 12v outlet
- Red night lighting

DECK SALOON

- U-shaped sofa with coffee table
- Sofa opposite
- Entertainment centre incorporating LED TV/DVD/radio linked to surround-sound system with electric raise/lower mechanism for TV and also incorporating refrigerator and bottle and glass storage
- Venetian blinds, roman blinds, curtains or sunscreens to all windows and doors
- Overhead downlighters and pelmet lights
- Stainless-steel framed aft cockpit door
- Electric drop window to port sideDining area with table with seating
- for 6/7 and storage drawer below

- Avonite (or similar) worktop
- Ceramic 4-zone hob with air extractor unit
- Combination microwave/ conventional oven with grill ■ Twin-bowl stainless-steel
- sink with mixer tap ■ Full height refrigerator/
- deep freeze (24v/240v)
- Icemaker
- Dishwasher
- Waste disposal binOverhead and concealed lighting
- Drawers and storage cupboards
- Electrically operated sliding glass partition

OWNER'S STATEROOM

- Full width stateroom with large double bed with drawers belo
- Twin bedside tables
- Large wardrobe
- Mirror ■ Sofa
- Dressing table
- LED TV/DVD/radio
- Shelves, drawers and storage lockers
- Downlights and individual berth lights
- 240v power points En-suite bathroom:
- Washbasin with mixer tapSeparate stall shower with automatic pump out
- Extractor fan
- Mirror
- Storage lockers
- Freshwater Vacuflush toilet
- 240v shaver point

FORWARD GUEST CABIN

- Large double bed with drawers below
- Wardrobes and shelves
- Full length mirror
- Dressing table
 Storage lockers and drawers
- Downlighters, concealed lights and individual berth lights
- Deck hatch with skylight and electric blind
- Stowage location for dinette stools (2)
- 240v power points
- En-suite bathroom:
- Washbasin with mixer tapSeparate stall shower with
- automatic pump-out
- Extractor fan
- Mirror ■ Storage lockers
- Freshwater Vacuflush toilet

■ 240v shaver point

- STARBOARD GUEST CABIN
- Two single berths with storage ■ Optional electrically powered sliding berths to create double berth
- Bedside table with storage ■ Large wardrobe with hanging
- space and shelf storage ■ Storage lockers
- Downlighters and individual berth lights
- 240v power points
- En-suite bathroom: Washbasin with mixer tapSeparate stall shower with
- automatic pump out
- Extractor fan
- Mirror
- Storage locker ■ Additional access door from passageway
- Freshwater Vacuflush toilet
- 240v shaver point

PORT GUEST CABIN

- Two full length berths
- with storage below
- Wardrobe with shelf ■ Storage cupboards with shelves ■ Downlighters and individual
- berth lights ■ 240v power points

OPTIONAL STUDY LAYOUT

■ The port guest cabin can be changed to a study layout comprising a desk with chair at the aft end and a two seater sofa forward. If required an LED TV (32 inch) and DVD can be fitted above the desk and an internet connection point also fitted in this area. The study area incorporates lockers, cupboards and a filing drawer

LAUNDRY AREA

■ Washer/dryer with storage shelves above located in lobby to owner's cabin. Alternatively a separate drier can be installed above the washing machine

OPTIONAL AFT CABIN

- Two full-size single berths
- Hanging and storage space lacktriangle Downlighters and individual
- berth lights Opening portholes and
- transom window ■ Bathroom compartment with WC, separate stall shower and washbasin

POWER AND DRIVE SYSTEMS

- 5-bladed propellers in nickel
- aluminum bronze ■ Bow thruster (170kgf/375lbf)
- with dual-station controls

 Engine room lighting ■ Engine room access hatch and ladder
- Power-assisted electrohydraulic steering system ■ Trim tabs with indicators
- Electronic engine and gear shift controls ■ Engine room extractor fan
- with electronic time delay ■ Fresh water supply point in engine room
 ■ Dripless shaft seals

ELECTRICAL SYSTEMS

- 24 Volt: ■ 4 x heavy-duty batteries
- for engine starting

 6 x heavy-duty auxiliary batteries
- Battery link facility with remote control at helm position ■ Both battery banks are charged using a voltage sensitive relay that parallels both battery banks when
- a charging source is present

 100-amp 24v battery charger ■ Remote battery master switches with control switch at main switch panel

Circuit breakers on all circuits ■ 12v voltage dropper for certain

- navigation and radio circuits 220/240 Volt: ■ 11kW generator in own sound shield with water-cooled and
- specially silenced exhaust

 Automatic fire extinguisher situated by generator 50-amp shore support inletGenerator/shore support
- change-over switch
- Polarity check system ■ Earth leakage safety trip

galley and saloon area

- Circuit breakers on all circuits ■ Power points (240v) in: owner's stateroom, guest cabins
- Shaver points in all bathrooms

FUEL SYSTEM

- Fuel tanks (in NS8 marine grade alloy) with interconnection system giving 750 gallons/901 US gallons/3409 litres capacity
- Fuel fillers on port and starboard side decks
- High-capacity duplex fuel filters with water traps and change-over valves water warning sensors connected to warning lights at lower helm
- Remote fuel cocks in cockpit lockerFuel gauges at main helm console

WATER SYSTEM

- Water tanks totaling 184 gallons/ 221 US gallons/836 litres plus 16 gallons/19 US gallons/ 73 litres hot water calorifier
- Water heated by engines and
- 240v immersion heater
- Automatic water pump with filter ■ Main circuit breaker at switch panel
- Water level gauge
- Deck filler
- Electric quietflush WC system with 60 gallons/72 US gallons/272 litres holding tank, content gauge and low noise electric overboard discharge. with macerator back-up system as

well as dockside discharge system

FIRE EXTINGUISHERS

- Automatic fire extinguishers in
- engine room and generator space ■ Hand-operated fire extinguishers (6) in:
- ▶ owner's stateroom ▶ forward, port and
- starboard guest cabins ▶ galley
- ► lower helm position
 Additional extinguisher fitted when optional aft cabin is specified

- BILGE PUMPS ■ Automatic/manual override electric bilge pumps in engine room (2), rudder area, lazarette and forward accommodation (7 in all)
- High-capacity manual bilge pump with valve system and suction points in same areas ■ Electric bilge pumps have controls and warning lights at main helm

and warning light with audible alarm at flybridge helm OTHER ITEMS SUPPLIED

- AS STANDARD
- Set of cutlery, crockery and glasses
- Set of towels (8 large, 8 hand)
 Fenders (6) and warps (4)
- Ensign staff ■ First aid kit. ■ Boathook
- Owner's manual and engine manual and tools ■ Quilted bedspreads for beds

in owner's stateroom

port and starboard cabins ■ Cockpit cover ■ Ship's document case

Princess Yachts International plc Newport Street Plymouth Devon PL1 3QG UK

Tel: +44 (0)1752 203888 **Fax:** +44 (0)1752 203777

info@princessyachts.com

www.princessyachts.com