PRINCESS 60









PRINCESS 60




The Princess 60 combines exceptional seakeeping and cruising capabilities, with the space to entertain in class-leading style.

The spacious cockpit features a sociable U-shaped seating area with a teak table. Located aft is a large bathing platform which can be lowered for easy launch and recovery of a tender or jet-ski.

The beautifully styled saloon is surrounded by large wrap-around windows to fill the upper accommodation with natural light.





















A separate dining area is located on the main deck alongside the well equipped galley which can be separated from the saloon by a sliding glass screen.

Incredibly spacious for her size, below deck are three beautifully detailed en-suite cabins, including a twin guest cabin to starboard which can be fitted with sliding berths to convert to a third double, if required.

Owner's Stateroom $\,\cdot\,$ Starboard Guest Cabin $\,\cdot\,$ Forward Guest Cabin $\,\cdot\,$ Owner's Stateroom Bathroom













Flybridge Layout





Lower Accommodation Layout

PRINCIPAL DIMENSIONS

Length overall (incl. pulpit)	61ft 1in (18.61m)
Length overall (excl. pulpit)	60ft 3in (18.36m)
Beam	15ft 10in (4.83m)
Draft	4ft 2in (1.27m)
Displacement approx. (Twin Volvo D13-800)	30,500kg* (67,241lbs)
Fuel capacity	620 gal/744 US gal/2818L
Water capacity (incl. calorifier)	175 gal/210 US gal/793L

STANDARD EQUIPMENT

SIANDARD EQUIPMENT
Power-assisted hydraulic steering system
Bow thruster (130kgf/287lbf)
24v DC/240v AC electrical system
240v shore power with 80-amp float battery charger
220v/240v diesel generator (9.5kW)
Dual station remote control electric anchor winch
Dual station electric trim tabs with indicators

Dual station autopilot
Dual station VHF with DSC R/T with intercom
Colour radar/chart plotter/GPS
Dual station speed and distance log
Dual station echo sounder with alarm
Remote control searchlight
Combination microwave/conventional oven/grill
Refrigerator (full height with deep freeze)
Cocktail cabinet (with icemaker and refrigerator)
Flybridge wetbar including sink and electric barbecue, waste bin and stowage
Flybridge top loading coolbox
Flybridge sunbed and cushions
Combination washer/dryer

Electric quietflush toilets

Saloon LED TV/DVD with surround-sound system LED TV/DVD/radio in owner's stateroom

Flybridge stereo radio/iPod, MP3 dock Teak-laid transom platform/cockpit deck/flybridge stairway/ stairs to side decks Triple opening stainless-steel framed saloon doors Transom platform with electro-hydraulic raise lower mechanism and tender storage facilities (up to 400kg/882lbs) Transom door Hot and cold transom shower Cockpit night covers

ENGINES – DIESEL

Twin Volvo D13-800 (2 x 800mhp) Speed range: 29–31 knots † Twin Volvo D13-900 (2 x 900mhp) Speed range: 33–35 knots †

DECK FITTINGS

- Teak-laid, transom platform, cockpit deck, flybridge stairway and stairs to side decks
- Reversible electric anchor winch (2000W) with foredeck, helm position and flybridge controls

 Stemhead roller with automatic
- anchor launch and retrieve

 Self-stowing 25kg/55lbs Delta anchor with 40m of chain
- Deck hatch access to chain lockerBow and stern rope stowage locker
- Stainless-steel bow, stern and spring cleats

 Bow and stern fairleads
- Stainless-steel pulpit and guard railsStainless-steel coachroof
- and flybridge handrails
- Foredeck hatch
- Stainless-steel rubbing band with rubber insert

 Full set of IMCO navigation lights
- Riding light
- Dual station remote control searchlight
- Twin electric horns
- Fuel and water fillers

AFT COCKPIT

- Self-drainingU-shaped seating and teak folding table
- Cockpit lighting
- Cockpit cover
- Stainless-steel handrailsTeak-laid transom bathing platform with electro-hydraulic raise/lower mechanism (400kg/882lbs), foldaway swimming ladder, hot and cold shower, storage and deck light

 Transom door leading to
- bathing platform
- Locker containing remote fuel cocks and manual bilge pump with valve chest

 Storage locker for fenders
- and life raft (not supplied)
- Cockpit lockers
- Separate hatch for engine room access
- Speakers from saloon stereo
 Locker containing 220/240v shore
- support inlet and cable storage

FLYBRIDGE

- Dual station instruments and controls (see Lower Helm Position)
- Power-assisted hydraulic steering with adjustable wheel position
- Twin helm seatU-shaped sofa with folding teak table
- Sunbed with storage space below Stereo radio/iPod, MP3 dock
- Hatch to aft cockpit
- Wind deflector screen ■ Stainless-steel hand rails
- GRP radar arch
- Console and seat covers
- Matched whip aerials for VHF/RT and radio
- Flybridge wet bar including sink with electric barbecue grill and hot and cold water supply
- Refrigerated coolbox

LOWER HELM POSITION

- Twin helm seats with fore and aft adjustment for helmsman
- Electric-opening windows at helm position and also on port side
- Full instrument console with engine instruments and fuel gauges

 Dual station instruments and controls
- at Flybridge and Lower Helm Position:
- ► rudder position indicator ► electronic engine controls
- ▶ power-assisted hydraulic steering with adjustable steering wheel
- ▶ bow thruster control
- lectric anchor winch
- ▶ remote control trim tab controls with indicators
- autopilot
- ► VHF DSC R/T with intercom
- ▶ colour radar with chartplotter/GPS
- ▶ speed and distance log
- echo sounder with alarmremote control searchlight
- ▶ high-speed magnetic compass
- ▶ horn button
- Chart table with light and chart stowage
- Triple windscreen wipers with blade mounted freshwater windscreen wash system
- Bilge pump controls and warning lights
- Contaminated fuel warning light
- 24v and 240v control pane
- PVC sunscreens
- 12v outlet
- Red night lighting

DECK SALOON

- U-shaped sofa and coffee table
- Sofa opposite
- Entertainment centre incorporating LED TV and DVD/radio with
- surround-sound system
 Blinds, curtains or sunscreens
- to all windows and doors
- Overhead lighting and pelmet lights
 Triple opening stainless-steel
 framed sliding door to aft cockpit
 Cocktail cabinet with bottle and glass
- storage, refrigerator and icemaker

 Dining area with U-shaped seating and additional stools (to seat 6 in all)

GALLEY

- Avonite (or similar) worktop
- 4-zone ceramic hob
- Combination microwave/ conventional oven with grill
- Twin stainless-steel sinks with mixer tap
- Chopping board
- Full height fridge/freezerWaste disposal bin
- Overhead and concealed lighting
- Drawers and storage cupboards
- Dedicated cutlery drawer
- Electrically operated sliding glass partition

Combination washer/dryer (lower lobby)

ACCOMMODATION

- All cabins feature opening portholes and 240v power points
- All bathrooms feature electric quiet flush toilets and 240v shaver points

OWNER'S STATEROOM

- Large double bed with drawers below
- Twin bedside tables ■ Wardrobe and shelves
- Mirror
- Vanity unit
 LED TV and DVD/radio
- Overhead lighting and individual berth lights
- Drawers and storage lockers

En-suite bathroom:

- Washbasin with Avonite worktop and mixer tap
- Shower compartment with automatic pump out

 Extractor fan
- Mirror ■ Storage drawers

FORWARD STATEROOM

- Large double bed with drawers belowWardrobe with shelves
- Full length mirror
- Vanity unitOverhead lighting, concealed
- lights and individual berth lights ■ Storage lockers and drawers

Large deck hatch with sliding blind Stowage location for dinette stools (2)

En-suite bathroom:

- Washbasin with Avonite worktop and mixer tap
- Shower compartment with automatic pump-out
- Extractor fan
- Mirror ■ Storage lockers
- Doors to stateroom and passageway

STARBOARD GUEST CABIN

- Two single berths
- Bedside table with storageWardrobe with hanging space and shelf storage
- Storage lockersOverhead lighting and individual berth lights

En-suite bathroom:

- Washbasin with Avonite
- worktop and mixer tap

 Shower compartment with
- automatic pump-out ■ Extractor fan

■ Storage lockers **OPTIONAL AFT CABIN**

- Two full-size single berths
- Overhead and individual berth lights ■ Storage lockers
- Bathroom: ■ Washbasin with hot and
 - cold water supply ■ Shower with automatic pump out

POWER AND DRIVE SYSTEMS

- 4-bladed propellers in nickel aluminium bronze
- 130kgf/287lbf bow thruster
- with dual-station controls ■ Engine room lighting
- Power-assisted hydraulic steering system
- Electronic engine and gear shift controlsTrim tabs with indicators
- Freshwater supply point in engine room
- Engine room extractor fans with electronic time delay
- Dripless shaft seals

ELECTRICAL SYSTEMS

- 24 Volt: ■ 4 x heavy-duty batteries
- for engine starting

 6 x heavy-duty auxiliary batteries
- Battery link facility with remote
- control at helm position ■ Both battery banks are charged using a voltage sensitive relay that parallels both battery banks when
- a charging source is present

 80-amp/24v battery charger
- Remote battery master switches with controls at main switch pane

■ Circuit breakers on all circuits ■ 24v to 12v voltage dropper for certain navigation and radio circuits

- 220/240 Volt: ■ 9.5kW diesel generator in own sound shield with water cooled
- and specially silenced exhaust ■ Automatic fire extinguisher situated by generator
- Shore support inletGenerator/shore support
- change-over switch Polarity check systemEarth leakage safety trip
- Circuit breakers on all circuits ■ Power points (240v) in:
- ▶ all cabins
- ▶ galley (double) saloon area dining areaShaver points in all bathrooms

- **FUEL SYSTEM** ■ Twin fuel tanks (in NS8 marine grade alloy) with interconnection system giving 620 gallons/744 US gallons (2818 litres) capacity
- Fuel fillers on port and
- starboard side decks

 Separate high capacity duplex fuel filters with water traps and changeover valves, water warning sensors connected to
- warning lights at lower helm ■ Remote fuel cocks in cockpit locker ■ Fuel gauges at lower helm position

WATER SYSTEM

- Water tanks totaling 159 gallons/191 US gallon (720 litres) plus 16 gallon/19 US gallon (73 litre) hot water calorifier
- Water heated by engines and 240v immersion heater
- Thermostatic valve to limit maximum water temperature
- Automatic water pump with filter
- Main circuit breaker at
- 240v switch panel
- Water level gauge ■ Deck filler

FIRE EXTINGUISHERS

- Automatic/manual override fire extinguishers in engine room and
- generator space with manual override

 Hand-operated fire
- extinguishers (5) in: ▶ all cabins (additional extinguisher fitted when optional aft
- cabin is specified) ► galley ► main helm position
- BILGE PUMPS ■ Automatic electric bilge pumps (with manual override) in engine

room (forward and aft), rudder

- area, lazarette and forward accommodation (6 in all) ■ High-capacity manual bilge pump with valve system and
- suction points in same areas ■ Electric bilge pumps have controls and warning lights at main helm console and warning light with audible alarm at flybridge helm console

OTHER ITEMS SUPPLIED

- AS STANDARD ■ Fenders (6) and warps (4)
- Ensign staff ■ First aid kit
- Boathook Owner's manual and engine manual ■ Tool kit
- Quilted bedspreads in all cabins (except optional crew cabin) ■ Cockpit cover and covers for
- flybridge console and seating ■ Flybridge sunbed cushions
- Ship's document case ■ Cockpit night covers

Princess Yachts International plc Newport Street Plymouth Devon PL1 3QG UK

Tel: +44 (0)1752 203888 **Fax:** +44 (0)1752 203777

info@princessyachts.com

www.princessyachts.com